Metrotile UK Limited

Unit 3 Sheldon Business Park Sheldon Corner Chippenham Wiltshire SN14 ORQ

Tel: 01294 658514 Fax: 01294 658453

e-mail: sales@metrotile.co.uk

website: www.metrotile.co.uk

METROTILE ROOFING SYSTEM

METROTILE BOND

This Agrément Certificate Product Sheet⁽¹⁾ relates to Metrotile Bond, preformed aggregate-coated steel tile sheets for use on conventional steel or timber pitched roofs with a minimum roof pitch of 10°.

(1) Hereinafter referred to as 'Certificate'.

CERTIFICATION INCLUDES:

- · factors relating to compliance with Building Regulations where applicable
- · factors relating to additional non-regulatory information where applicable
- independently verified technical specification
- · assessment criteria and technical investigations
- design considerations
- installation guidance
- regular surveillance of production
- formal three-yearly review.

KEY FACTORS ASSESSED

Weathertightness — the products, when used with a suitable roof tile underlay, have satisfactory resistance to the passage of rain and snow (see section 6).

Strength and stability — the products have adequate resistance to the effects of wind loading likely to be met in service (see section 7).

Performance in relation to fire — the products can achieve a BROOF(t4) classification to BS EN 13501-5 : 2005 and be unrestricted in terms of proximity to a boundary, however restrictions may apply to completed roof assemblies, depending on the other material/components used and the overall construction (see section 9).

Durability — under normal service conditions, the products will have a life in excess of 40 years (see section 11).

The BBA has awarded this Certificate to the company named above for the products described herein. The products have been assessed by the BBA as being fit for their intended use provided they are installed, used and maintained as set out in this Certificate.

On behalf of the British Board of Agrément

Date of Third issue: 15 March 2021

Originally certificated on 14 September 2007

The BBA is a UKAS accredited certification body – Number 113.

The schedule of the current scope of accreditation for product certification is available in pdf format via the UKAS link on the BBA website at www.bbacerts.co.uk Readers MUST check the validity and latest issue number of this Agrément Certificate by either referring to the BBA website or contacting the BBA directly. Any photographs are for illustrative purposes only, do not constitute advice and should not be relied upon.

British Board of Agrément Bucknalls Lane Watford Herts WD25 9BA

tel: 01923 665300 clientservices@bbacerts.co.uk www.bbacerts.co.uk

©2021 Page 1 of 11



Agrément Certificate 07/4470 Product Sheet 1







Hardy Giesler **Chief Executive Officer**

Regulations

In the opinion of the BBA, Metrotile Bond, if installed, used and maintained in accordance with this Certificate, can satisfy or contribute to satisfying the relevant requirements of the following Building Regulations (the presence of a UK map indicates that the subject is related to the Building Regulations in the region or regions of the UK depicted):

E CAL	The Bui	lding Regulations 2010 (England and Wales) (as amended)
Requirement: Comment:	B4(1)	External fire spread The products are restricted by this Requirement. See sections 9.3 and 9.4 of this Certificate.
Requirement: Comment:	B3(2)	Internal fire spread (structure) The products may be restricted by this Requirement. See sections 9.1, 9.2 and 9.7 of this Certificate.
Requirement: Comment:	B4(2)	External fire spread The products can be unrestricted by this Requirement. See sections 9.1 and 9.2 of this Certificate.
Requirement: Comment:	C2(b)	Resistance to moisture The products can contribute to satisfying this Requirement. See section 6 of this Certificate.
Regulation: Comment:	7(1)	Materials and workmanship The products are acceptable. See section 11 and the <i>Installation</i> part of this Certificate.
Regulation: Comment:	7(2)	Materials and workmanship The products are restricted by this Requirement. See sections 9.3 and 9.4 of this Certificate.
E and a start	The Bui	lding (Scotland) Regulations 2004 (as amended)
Regulation: Comment:	The Bui 8(1)(2)	
-		Iding (Scotland) Regulations 2004 (as amended) Durability, workmanship and fitness of materials The use of the products can contribute to a construction satisfying this Regulation. See
Comment: Regulation: Standard:	8(1)(2) 9 2.1	 Iding (Scotland) Regulations 2004 (as amended) Durability, workmanship and fitness of materials The use of the products can contribute to a construction satisfying this Regulation. See sections 10 and 11 and the <i>Installation</i> part of this Certificate. Building standards applicable to construction Compartmentation
Comment: Regulation:	8(1)(2) 9	 Iding (Scotland) Regulations 2004 (as amended) Durability, workmanship and fitness of materials The use of the products can contribute to a construction satisfying this Regulation. See sections 10 and 11 and the <i>Installation</i> part of this Certificate. Building standards applicable to construction
Comment: Regulation: Standard: Standard:	8(1)(2) 9 2.1	 Iding (Scotland) Regulations 2004 (as amended) Durability, workmanship and fitness of materials The use of the products can contribute to a construction satisfying this Regulation. See sections 10 and 11 and the <i>Installation</i> part of this Certificate. Building standards applicable to construction Compartmentation Separation The products may be restricted by these Standards, with reference to clauses 2.1.5⁽²⁾,
Comment: Regulation: Standard: Standard: Standard: Standard:	8(1)(2) 9 2.1 2.2	 Iding (Scotland) Regulations 2004 (as amended) Durability, workmanship and fitness of materials The use of the products can contribute to a construction satisfying this Regulation. See sections 10 and 11 and the <i>Installation</i> part of this Certificate. Building standards applicable to construction Compartmentation Separation The products may be restricted by these Standards, with reference to clauses 2.1.5⁽²⁾, 2.2.7⁽²⁾ and 2.2.10⁽¹⁾. See sections 9.1, 9.2 and 9.7 of this Certificate. Spread to neighbouring buildings The products are restricted by this Standard, with reference to clauses 2.6.4⁽¹⁾⁽²⁾, 2.6.5⁽¹⁾

Standard: Comment:	3.10	Precipitation The products can contribute to satisfying this Standard, with reference to clauses $3.10.1^{(1)(2)}$ and $3.10.8^{(1)(2)}$. See section 6 of this Certificate.
Standard: Comment:	7.1(a)	Statement of sustainability The products can contribute to meeting the relevant requirements of Regulation 9, Standards 1 to 6 and therefore will contribute to a construction meeting a bronze level of sustainability as defined in this Standard.
Regulation: Comment:	12	 Building standards applicable to conversions Comments in relation to the products under Regulation 9, Standards 1 to 6 also apply to this Regulation, with reference to clause 0.12.1⁽¹⁾⁽²⁾ and Schedule 6⁽¹⁾⁽²⁾. (1) Technical Handbook (Domestic). (2) Technical Handbook (Non-Domestic).
	The Bui	Iding Regulations (Northern Ireland) 2012 (as amended)
2 mg		
Regulation:	23(a)(i)	Fitness of materials and workmanship
Comment:	(iii)(b)(i)	The products are acceptable. See section 11 and the <i>Installation</i> part of this Certificate.
Regulation:	28(b)	Resistance to moisture and weather
Comment:	(-)	The products can contribute to satisfying the requirements of this Regulation. See section 6 of this Certificate.
Regulation: Comment:	35(2)	Internal fire spread — Structure The products may be restricted by this Regulation. See sections 9.1, 9.2 and 9.7 of this Certificate.
Regulation:	36(a)	External fire spread
Comment:	(-)	The products are restricted by this Regulation. See sections 9.3 and 9.4 of this Certificate.
Regulation:	36(b)	External fire spread
Comment:	50(8)	The products can be unrestricted under this Regulation. See section 9.1 and 9.2 of this Certificate.

Construction (Design and Management) Regulations 2015 Construction (Design and Management) Regulations (Northern Ireland) 2016

Information in this Certificate may assist the client, designer (including Principal Designer) and contractor (including Principal Contractor) to address their obligations under these Regulations.

See sections: 1 Description (1.2) and 3 Delivery and site handling (3.1) of this Certificate.

Additional Information

NHBC Standards 2021

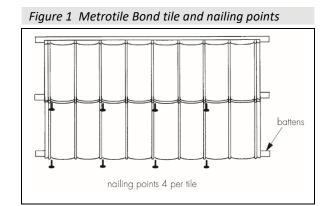
In the opinion of the BBA, Metrotile Bond, if installed, used and maintained in accordance with this Certificate, can satisfy or contribute to satisfying the relevant requirements in relation to *NHBC Standards*, Chapter 7.2 *Pitched roofs*.


CE marking

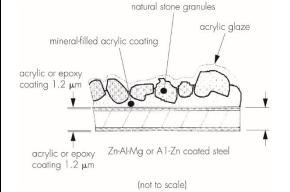
The Certificate holder has taken the responsibility of CE marking the products, in accordance with harmonised European Standard EN 14782 : 2006.

1 Description

1.1 Metrotile Bond are pressed from epoxy or acrylic-primed, zinc-aluminium-magnesium (ZM) alloy or aluminium-zinc (AZ) coated steel sheet to a shape simulating eight conventional tiles, with profiled interlocking upper and lower edges (see Figure 1). The tiles have a mineral-filled acrylic coating incorporating stone granules and a clear acrylic glaze coat and are available in 2 types (see Figure 2 and Table 1).







1.2 The tiles have the nominal dimensions given in Table 1.

Characteristic (unit)	Tile type		
	Metrotile Bond 450	Metrotile Bond 900	
Thickness of sheet (mm)	0.41	0.90	
Length of sheet (mm)	1330	1330	
Cover length (mm)	1270	1270	
Width of sheet (mm)	415	415	
Cover width (mm)	370	368	
Upstand (mm)	25	28	
Side lap (mm)	60	60	
Weight of tile (kg)	3.01	4.6	
Weight of tiled roof (kg·m ⁻²)	6.41	9.9	
Coverage per tile (m ²)	0.46	0.46	

1.3 The tiles are available in all colours manufactured by Roof Tile Group Europe NV.

1.4 Accessories⁽¹⁾ with the granulated finish, produced by pressing and coating to the same specification as described in section 1.1, are:

• ridge/hip cap — to cover 1150 mm

- standard barge cover to cover 1150 mm
- side flashing to cover 1150 mm
- barrel cap/vee ridge to cover 370 mm.

(1) Additional flashings with matching decorative surfaces are available to order.

1.5 The Certificate holder can supply a guillotine and a tile-bending machine. Other accessories include:

- flat-headed tile-fixing nails 50 mm long by 2.8 mm diameter, serrated or annular grooved and painted. Galvanized steel is normally used, except in coastal areas where stainless steel should be used
- finishing kit of pigmented, acrylic-based emulsion and matching granules for use on vertically driven nail heads and to restore damaged areas.

1.6 Other accessories available, but outside the scope of this Certificate, include:

- complete roof ventilation systems
- gas flue ridge terminals
- clear polycarbonate vision tiles.

2 Manufacture

The tiles are manufactured from steel sheet which has a hot-dip ZM coating of 250 $g \cdot m^{-2}$ or AZ coating of 150 $g \cdot m^{-2}$ to BS EN 10346 : 2015. The steel coils are slit, guillotined and pressed. The pressed blanks are coated on both sides with an epoxy or acrylic primer, and finished with a mineral-filled acrylic coating followed by stone granules and a clear acrylic glaze coat.

2.2 As part of the assessment and ongoing surveillance of product quality, the BBA has:

- agreed with the manufacturer the quality control procedures and product testing to be undertaken
- assessed and agreed the quality control operated over batches of incoming materials
- monitored the production process and verified that it is in accordance with the documented process
- evaluated the process for management of nonconformities
- checked that equipment has been properly tested and calibrated
- undertaken to carry out the above measures on a regular basis through a surveillance process, to verify that the specifications and quality control operated by the manufacturer are being maintained.

2.3 The products are manufactured in Belgium by Roof Tile Group Europe NV and marketed in the UK by the Certificate holder.

2.4 The management systems of Roof Tile Group Europe NV have been assessed and registered as meeting the requirements of BS EN ISO 9001 : 2015 by Bureau Veritas Quality International (Certificate BE0096445-1).

3 Delivery and site handling

3.1 The products are delivered to site on timber pallets 1370 mm long by 1080 mm wide. The maximum number of tiles per pallet is 400 for the 0.41 mm thick tilesheets and 280 for the 0.9 mm thick tilesheets, giving a total weight of approximately 1300 kg.

3.2 During transport the edges and corners of tiles must be protected to prevent damage.

3.3 On site, the pallets should be stored on a firm, dry base away from the possibility of damage, covered to prevent water ingress, and as close as possible to the building where they are to be installed.

Assessment and Technical Investigations

The following is a summary of the assessment and technical investigations carried out on Metrotile Bond.

Design Considerations

4 Use

4.1 Metrotile Bond are satisfactory for use, in conjunction with a suitable roof tile underlay, as a weatherproof and decorative roof covering on conventional timber or steel structures at a minimum pitch of 10°.

4.2 On roof constructions with pitches from 10 to 12°, the tiles should be installed on simple structures only (ie without features such as hips, valleys, rooflights or skew roofs).

4.3 To prevent electro-chemical corrosion, direct contact with copper or its alloys should be avoided and copper roofs should not drain onto the installation.

5 Practicability of installation

The tiles should only be installed by roofers/tilers trained and approved by the Certificate holder.

6 Weathertightness



The products, with a suitable underlay, have satisfactory resistance to the passage of rain and snow.

7 Strength and stability

7.1 The products have satisfactory resistance to the effects of wind suction likely to be met in service.

7.2 The products weigh considerably less than conventional roofing materials, and must be securely attached to the structure to prevent wind uplift under adverse conditions.

8 Resistance to damage

8.1 The tiles will not be deformed by normal maintenance traffic.

8.2 The tiles may be deformed by impact. The 0.9 mm thick tilesheets are more resistant to impact damage than the 0.41 mm thick tilesheets and should be used in situations where greater resistance is required, eg in areas subject to vandalism. Damaged products can be replaced but care should be taken to prevent damage to adjacent tiles.

9 Performance in relation to fire

Roof pitches ≤ 70 degrees



9.1 When tested, a construction incorporating the product achieved the classification shown in Table 2 and is therefore unrestricted in terms of proximity to a boundary. See also section 9.2 of this Certificate.

Table 2 Resistance to external fire exposure

Classification	Method	Construction ⁽¹⁾	Report reference
B _{ROOF} (t4) ⁽¹⁾	EN 13501-5 : 2016	MetroBond (grey)	Warringtonfire 19012L

 Steel thickness 0.35 to 0.45 mm, bituminous roof tile underlay (optional), 30 mm by 37 mm battens or thinner, rafters 100 mm by 40 mm or thinner and 100 mm A1 mineral wool with or without facing.



9.2 This classification may not be achieved by other constructions and can also be affected by other components of the roof, eg insulation materials, substrates/ decking and membranes. These constructions should therefore be evaluated by reference to the requirements of the documents supporting the relevant national Building Regulations and any consequent restrictions imposed by those documents, on a case by case basis. In the absence of a classification, these constructions should not be used within 20 metres of a boundary (24 metres in Scotland).

Roof pitches >70°



9.3 The Certificate holder has not declared a reaction to fire classification for the product to BS EN 13501-1 : 2018.



9.4 In England, Wales and Northern Ireland, the product may be used on buildings with no storey 18 m or more above the ground and 1 metre or more from a boundary, additional limitations apply on Assembly and recreation buildings. With minor exceptions, the product should be included in the calculations of unprotected area.



9.5 In Scotland, the product may be used on buildings more than 1 m from a boundary. With minor exceptions, the product should be included in calculations of unprotected area.

9.6 In Scotland, the product should not be used on any building with a storey more than 11 m above the ground, or on any entertainment or assembly building with a total storey area more than 500 m², or on any hospital or residential care building with a total storey area more than 200 m².

All roofs



9.7 Where the products are to be carried over compartment walls, designers must ensure that the roof/wall junction detail provides sufficient resistance to fire penetrating into the neighbouring compartment.

9.8 Designers should refer to the relevant national Building Regulations and guidance for detailed conditions of use, particularly in respect of requirements for substrate fire performance, cavity barriers, service penetrations and combustibility limitations for other materials and components used in the overall construction.

10 Maintenance



10.1 For maintenance work, roof ladders or crawling boards should be used, but care is still required to prevent damage. It is recommended that soft-soled shoes are worn.

10.2 Small areas where the coating has been damaged should be recoated using the finishing kit.

11 Durability



11.1 The acrylic and ZM or AZ alloy coatings will protect the steel substrate against corrosion and will give the products a life in excess of 40 years.

11.2 Localised maintenance treatment may be necessary within 30 years, to restore the appearance where chippings may have been lost or the coating eroded.

12 Reuse and recyclability

The products contain steel, which can be recycled.

13 General

13.1 The installation of Metrotile Bond should comply with the requirements of BS 8000-0 : 2014, BS 8000-6 : 2013 and this Certificate.

13.2 The products can be installed at all temperatures likely to be met in roofing works. However, at temperatures below -10°C, extra care is required, particularly when driving nails and cutting and bending tiles.

13.3 The roof construction must be adequate to resist the loadings detailed in BS EN 1991-1-1 : 2002 and BS EN 1991-1-4 : 2005, and their UK National Annexes. The roof construction should be in accordance with the relevant requirements of BS 5534 : 2014.

13.4 The minimum batten sizes permitted depend on the rafter spacing, as detailed in Table 3.

Table 3 Batten sizes and rafter or roof truss centres				
Minimum batten size (mm)	Rafter spacing (mm)			
50 x 25	450			
50 x 40	600			
50 x 40	900			
50 x 50	1200			

13.5 The roof space and batten space must be adequately ventilated in accordance with BS 5250 : 2011.

13.6 Where timber boarding is laid on the rafters, a timber counter batten should be installed in accordance with BS 5534 : 2014.

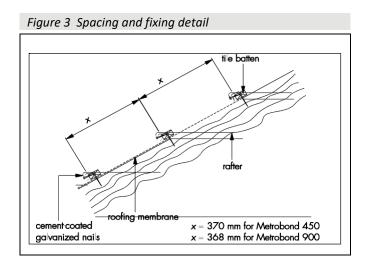
13.7 The underlay must be to BS 8747 : 2007, Annex B, Type 1F or 5U, or covered by a BBA Certificate and installed in accordance with that Certificate.

14 Procedure

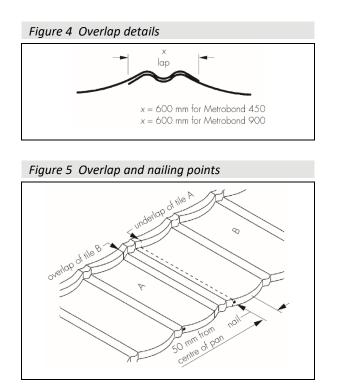
14.1 Rafters must be securely tied to the building structure, for example, with galvanized steel straps complying with BS EN 1996-1-1 : 2005, BS EN 1996-2 : 2006 or PD 6697 : 2010.

14.2 Where the rafters/trusses are spaced at 900 or 1200 mm centres, polypropylene or nylon tape is nailed across the rafters to support the underlay, unless an approved self-supporting underlay is used.

14.3 Battens are secured over the underlay and roof trusses and fixed at the spacings given in Figure 3. The fixings used to secure the battens to the rafters must be adequate to resist the predicted wind loads.



14.4 The tiles are laid onto the battens with the front flange of the upper tilesheet overlapping the rear upstand of the lower. Adjacent tiles are overlapped with side laps of 60 mm (Metrotile Bond 450) or 60 mm (Metrotile Bond 900) (one corrugation) (see Figures 4 and 5).



14.5 Fixing is achieved by nailing through the front downturned flange into the side of the batten, at the rate of four nails per tilesheet (see Figures 1, 3 and 5). It is recommended that Metrotile Bond 900 nail positions are prepunched to aid nail penetration through the thicker steel.

14.6 The tiles are, preferably, cut and formed with a guillotine and a tile-bending machine, but small quantities may be cut with tin snips or sheet metal cutters, and bent by hand.

14.7 The accessories are cut, formed and installed as necessary to complete the installation.

15 Repair

When repairs are required, the Certificate holder's instructions must be followed.

Technical Investigations

16 Tests

Tests were carried out and the results assessed to determine:

- resistance to chipping
- ease of forming
- resistance to artificial weathering
- durability of tilesheets
- strength of tilesheets
- resistance to rain penetration
- corrosion resistance
- watertightness
- resistance to wind uplift
- resistance to thermal shock
- resistance to loading.

17 Investigations

17.1 The manufacturing process was evaluated, including the methods adopted for quality control, and details were obtained of the quality and composition of the materials used.

17.2 An assessment was made of the fire performance of the products.

17.3 Visits were made to sites in progress to assess the practicability of installation and ease of repair.

Bibliography

BS 5250 : 2011 + A1 : 2016 Code of practice for control of condensation in buildings

BS 5534 : 2014 + A2 : 2018 Slating and tiling for pitched roofs and vertical cladding — Code of practice

BS 8000-0 : 2014 Workmanship on construction sites- Introduction and general principles BS 8000-6 : 2013 Workmanship on building sites — Code of practice for slating and tiling of roofs and walls

BS 8747 : 2007 Reinforced bitumen membranes (RBMs) for roofing — Guide to selection and specification

BS EN 1991-1-1 : 2002 Eurocode 1 — Actions on structures — General actions — Densities, self-weight, imposed loads for buildings

NA to BS EN 1991-1-1 : 2002 UK National Annex to Eurocode 1 — Actions on structures — General actions — Densities, self-weight, imposed loads on buildings

BS EN 1991-1-4 : 2005 + A1 : 2010 Eurocode 1 — Actions on structures — General actions — Wind actions NA to BS EN 1991-1-4 : 2005 + A1 : 2010 UK National Annex to Eurocode 1 — Actions on structures — General actions — Wind actions

BS EN 1996-1-1 : 2005 + A1 : 2012 Eurocode 6 — Design of masonry structures — General rules for reinforced and unreinforced masonry structures

BS EN 1996-2 : 2006 Eurocode 6 — Design of masonry structures — Design considerations, selection of materials and execution of masonry

BS EN 10346 : 2015 Continuously hot-dip coated steel flat products for cold forming — Technical delivery conditions

BS EN 13501-5 : 2016 Fire classification products and building elements — Classification using data from external fire exposure to roofs tests

BS EN ISO 9001 : 2015 Quality management systems — Requirements

EN 14782 : 2006 Self-supporting metal sheet for roofing, external cladding and internal lining — Product specification and requirements

PD 6697 : 2010 Recommendations for the design of masonry structures to BS EN 1991-1-1 and BS EN 1996-2

18 Conditions

18.1 This Certificate:

- relates only to the product/system that is named and described on the front page
- is issued only to the company, firm, organisation or person named on the front page no other company, firm, organisation or person may hold or claim that this Certificate has been issued to them
- is valid only within the UK
- has to be read, considered and used as a whole document it may be misleading and will be incomplete to be selective
- is copyright of the BBA
- is subject to English Law.

18.2 Publications, documents, specifications, legislation, regulations, standards and the like referenced in this Certificate are those that were current and/or deemed relevant by the BBA at the date of issue or reissue of this Certificate.

18.3 This Certificate will remain valid for an unlimited period provided that the product/system and its manufacture and/or fabrication, including all related and relevant parts and processes thereof:

- are maintained at or above the levels which have been assessed and found to be satisfactory by the BBA
- continue to be checked as and when deemed appropriate by the BBA under arrangements that it will determine
- are reviewed by the BBA as and when it considers appropriate.

18.4 The BBA has used due skill, care and diligence in preparing this Certificate, but no warranty is provided.

18.5 In issuing this Certificate the BBA is not responsible and is excluded from any liability to any company, firm, organisation or person, for any matters arising directly or indirectly from:

- the presence or absence of any patent, intellectual property or similar rights subsisting in the product/system or any other product/system
- the right of the Certificate holder to manufacture, supply, install, maintain or market the product/system
- actual installations of the product/system, including their nature, design, methods, performance, workmanship and maintenance
- any works and constructions in which the product/system is installed, including their nature, design, methods, performance, workmanship and maintenance
- any loss or damage, including personal injury, howsoever caused by the product/system, including its manufacture, supply, installation, use, maintenance and removal
- any claims by the manufacturer relating to CE marking.

18.6 Any information relating to the manufacture, supply, installation, use, maintenance and removal of this product/system which is contained or referred to in this Certificate is the minimum required to be met when the product/system is manufactured, supplied, installed, used, maintained and removed. It does not purport in any way to restate the requirements of the Health and Safety at Work etc. Act 1974, or of any other statutory, common law or other duty which may exist at the date of issue or reissue of this Certificate; nor is conformity with such information to be taken as satisfying the requirements of the 1974 Act or of any statutory, common law or other duty of care.

British Board of Agrément		
Bucknalls Lane		tel: 01923 665300
Watford		clientservices@bbacerts.co.uk
Herts WD25 9BA	©2021	www.bbacerts.co.uk